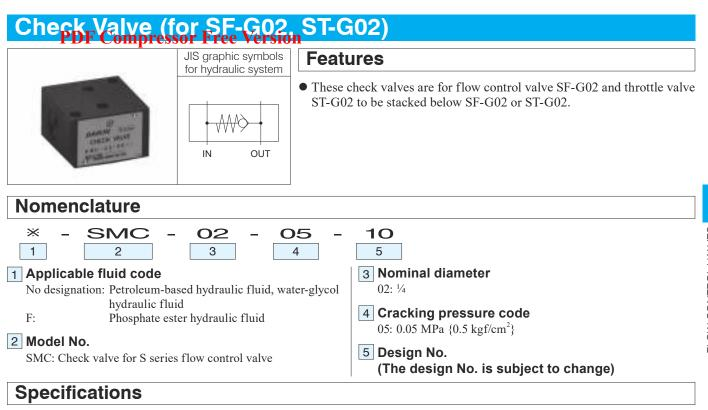
Internet

https://www.daikinpmc.com/en/ For latest information, PDF catalogs and operation manuals



Model code		Nominal	Maximum operating pressure	Maximum flow rate	Cracking pressure	Mass
		diameter	MPa {kgf/cm ² }	L/min	MPa {kgf/cm ² }	kg
	SMC-02-05-10	1⁄4	7 {70}	30	0.05 {0.5}	0.5

Handling

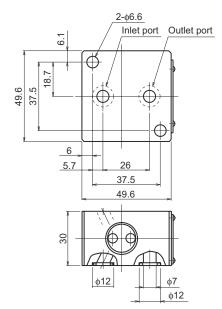
SMC-02

• Mounting bolts are not provided with the valve. Use the bolts indicated below.

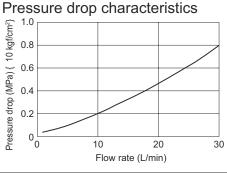
Stack valve model	Hexagon socket head cap screws	Quantity	Tightening torque N·m {kgf·cm}
SF-G02	M6 imes 80	2	10 to 12.5 {100 to 125}
ST-G02	M6 imes 60	2	10 to 12.5 {100 to 125}

• Order SF-02M separately as the sub-plate. Refer to Page S-8 for the dimensions of the sub-plate.

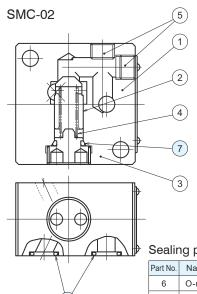
External dimension diagram



Performance curves (viscosity: 32 mm²/s {cSt})



Sectional structural diagram



Sealing part table						
Part No.	Name	Quantity	Part specifications			
6	O-ring	2	JIS B 2401 1B P9			
7	O-ring	1	JIS B 2401 1B P10			